

SRV WIDE VISCOSITY RANGE INLINE PROCESS VISCOMETER

inline process density and viscosity monitoring

- Repeatable measurements in both newtonian and non-newtonian
- Hermetically sealed, available in 316L stainless steel and Hastelloy C22wetted parts
- Built in fluid temperature measurement

Specifications

Fluid Measurements

Viscosity Range 3 to 10,000 cP

0.5 to 50,000 cP (available)

5% of reading (standard) Viscosity Accuracy

1% & higher accuracy available

Reproducibility Better than 0.1% of reading Temperature Pt1000 (DIN EN 60751 class B)

Calibrated to NIST traceable viscosity standards.

Operational Environment

Process Fluid Temperature -40 up to 285 °C

-40 up to 545 °F

Pressure Range up to 10,000 psi

up to 690 bar

Mechanical

Material (Wetted parts) Stainless steel 316L

Hastelloy C22

Variant Flush, Short, Long insertion Process Connection Threaded, Flange, Sanitary

EHEDG certified hygienic available

Ingress Protection IP69K

Limited by the M12 connector IP rating

Electrical Connection M₁₂ (8-pin, A-coded)



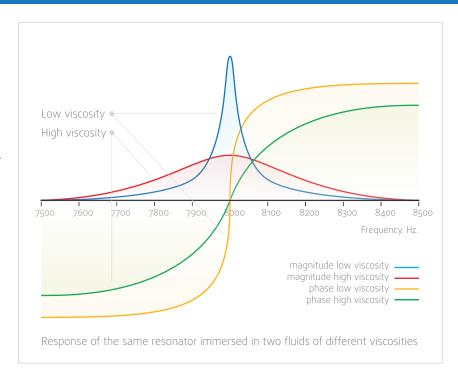
Electronics & Communication

Analog output	4-20 mA (3 channel) {Viscosity, Density, Temp.}	Display	Multi-line LCD (SME-TRD)
<u>Digital output</u>	Modbus RTU (RS-485) Ethernet (Ethernet/IP, Modbus TCP, Profinet) USB	Operational temp. Power supply SME-TR(D) SME-DRM	-20 to 65 °C 24 V DC IP65/66 IP40/50
Wireless output	HART Bluetooth LE 4.0	Software	Data acquisition and service control panel iOS and Android app



Operating principle

The rheonics SRV measures viscosity by means of a balanced torsional resonator, one end of which is immersed in the fluid under test. The more viscous the fluid, the higher the mechanical damping of the resonator. By measuring the damping, the product of viscosity x density may be calculated by rheonics' proprietary algorithms. The resonator is both excited and sensed by means of an electromagnetic transducer mounted in the sensor's body. Thanks to rheonics' patented symmetric resonator design, the transducer is isolated from the fluid in a hermetically sealed capsule, while maintaining excellent mechanical isolation from the sensor's mounting. Damping is measured by the rheonics patented sensing and evaluation electronics. Based on rheonics' proven gated phase-locked loop technology, the electronics unit offers stable and repeatable, high-accuracy readings over the full range of specified temperatures and fluid properties.



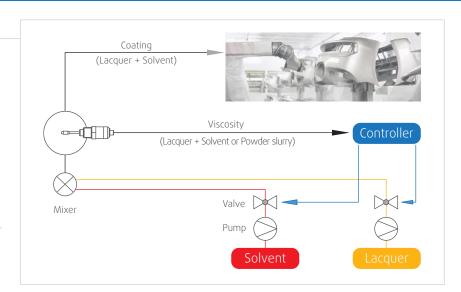
Application

Painting and coating

- · Optimize solvents and lacquer use in the process
- Control the coating process regardless of temperature
- Eliminates the need for costly destructive testing
- · Ensure uniform film thickness and adhesion
- Eliminate manual sampling and laboratory time
- · Reduce wastage & ensure quality of end product
- · Small form factor for direct installation in printing presses and painting nozzles

Polymers and Slurries

- Monitor the viscosity change through the complete polymerization process
- End-point detection and real-time monitoring
- · Avoid blockage through instantaneous and early detection of viscosity build-up
- · Check incoming raw material quality and ensure outgoing product quality
- Ensure process control and stability
- Scale from pilot plants to production rapidly without further application engineering

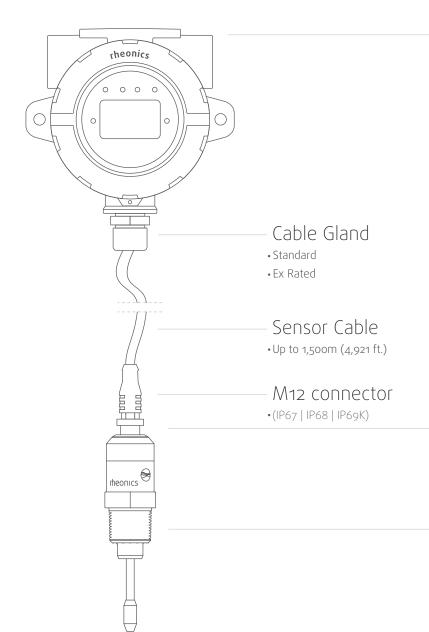


Other applications:

- · Pump efficiency optimization and pipeline leak monitoring
- HFO/MDO viscosity monitoring in fuel conditioning units on-board ships
- SAGD heavy oil viscosity control for transport through heating and slurry formation
- · Viscosity monitoring and control in multiple food manufacturing processes for making dough, chocolate, cream, cheese, jams, mayonnaise, etc
- · Ink viscosity monitoring and control for printing
- · Lubricants viscosity monitoring and control



Mechanical & Electrical



Electronics (select between)





Transmitter housing (IP66)

- Onsite and remote installation of electronics head
- · Available with and without display for field use



- DIN rail mount
- Extra-small form factor for easy installation
- Ethernet connection

Process fluid wetted materials available

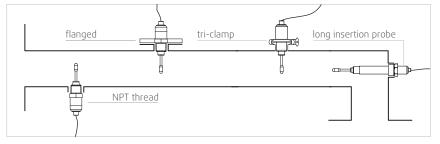
- 316L stainless steel (standard)
- Available with custom coatings, Hastelloy C22

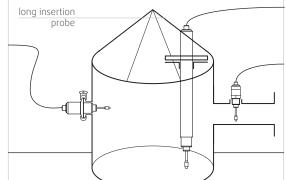
Process connection

- Flush, Short and Long insertion probes
- Threaded, Flange, Tri-clamp, Varinline, Ingold, API, 6A
- EHEDG certified hygienic version

Mounting

Pipe †any configuration possible





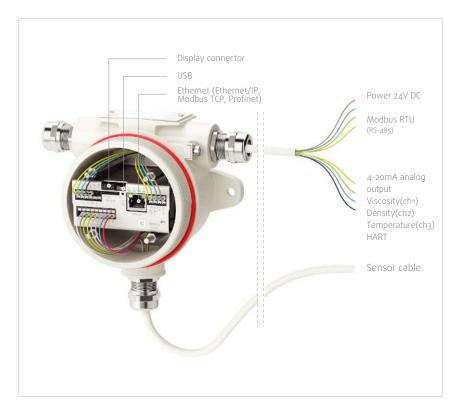
 $Tank \ \ {\scriptsize \texttt{tany configuration possible including long insertion adapters}}$





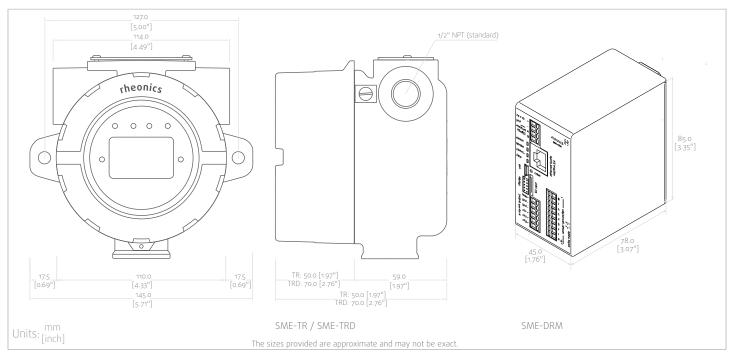
inline process density and viscosity monitoring

Electronics installation





Dimensions

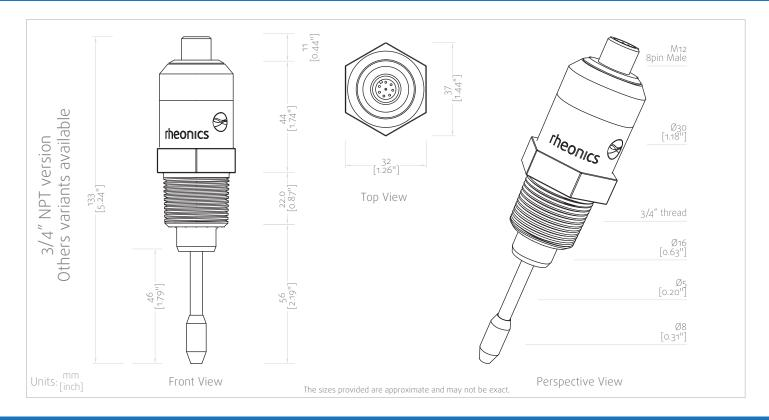




SRVWIDE VISCOSITY RANGE INLINE PROCESS VISCOMETER

inline process density and viscosity monitoring

SRV dimensions

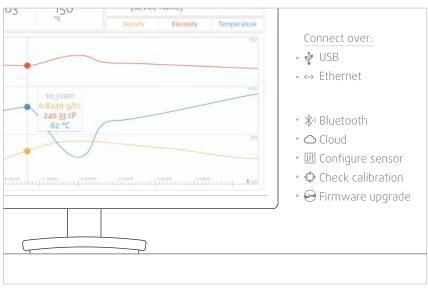


Software

rheonics Application



PC Data Acquisition & Analysis





SRV WIDE VISCOSITY RANGE INLINE PROCESS VISCOMETER

inline process density and viscosity monitoring

Ordering

We recommend using the online RFQ form: https://rheonics.com/request-for-quotation/

For sensor accessories visit: https://rheonics.com/product-accessories/

Ordering code example

SRV	V1	STD	E1	C1,C2	T1	P1	X1
SKV	Viscosity range	Calibration	Electronics	Communication	Temperature	Pressure	Process Connection

Order code	Name	Short description		
Viscosity range (select on	e)			
V ₁	3-3000 cP	Standard calibrated range		
V2	3 - 50,000 cP	Extended calibrated range		
V ₃	0.5 - 3000 cP	Extended lower calibrated range		
V4	custom	Customer specified calibrated range within 0.5 - 50,000 cP		
Calibration (select one)				
STD	Standard calibration	Standard calibration		
CUS	Customer specific calibra	Customer specific calibrations - specify viscosity range, accuracy required and operational conditions		
Electronics (select one)				
E1	SME-TRD	Transmitter housing with display		
E ₂	SME-TR	Transmitter housing with solid cover		
E3	SME-DRM	DIN-rail mount housing		
Communication (select all)			
C1	4-20 mA	3 channels of 4-20 mA analog signal		
C2	Modbus RTU (RS-485)	Modbus RTU over RS-485		
C3	USB	USB 2.0 compliant service and data acquisition port		
C4	Ethernet	Ethernet over RJ45 connector		
C5	Bluetooth LE 4.0	Bluetooth module for short range wireless communication (only for E1)		
C6	Modbus TCP	Modbus TCP over Ethernet		
C7	Ethernet/IP	Ethernet/IP protocol		
C8	HART	HART over analog channels		
C9	Profinet	Profinet protocol		
Temperature (select one)				
T1	125 °C (250 °F)	Sensor rated for operation in process fluids up to 125 °C (250 °F)		
T ₂	150 °C (300 °F)	Sensor rated for operation in process fluids up to 150 °C (300 °F)		
T ₃	200 °C (400 °F)	Sensor rated for operation in process fluids up to 200 °C (400 °F)		
T4	Max. operating temp.	Specify your required maximum temperature		
Pressure (select one)				
P1	15 bar (200 psi)	Sensor rated for process fluids pressure up to 15 bar (200 psi)		
P2	70 bar (1000 psi)	Sensor rated for process fluids pressure up to 70 bar (1000 psi)		
P3	200 bar (3000 psi)	Sensor rated for process fluids pressure up to 200 bar (3000 psi)		
P4	350 bar (5000 psi)	Sensor rated for process fluids pressure up to 350 bar (5000 psi)		
P5	500 bar (7500 psi)	Sensor rated for process fluids pressure up to 500 bar (7500 psi)		
Process Connection (selec	·			
X1	Threaded	Threaded process connection - 3/4" NPT or G1/2"		
X2	Custom flange	Flange adapter, specify DN/PN - Hygienic EHEDG certified version available		
Х3	Tri-clamp	Tri-clamp flange, specify size - Hygienic EHEDG certified version available		
X4	Flush variant	Flush probe, specify flange - Hygienic EHEDG certified version available		
X5	FPC variant	Long insertion probe, specify insertion length and flange - Hygienic EHEDG certified version available		

Contact Information

rheonics GmbH

Klosterstrasse 19 8406 Winterthur Switzerland +41 52 511 32 00

rheonics Inc.

3 Sugar Creek Center Blvd, Ste 100 Sugar Land, TX 77478 United States of America +1 713 364 5427

www.rheonics.com info@rheonics.com

Theonics

• @rheonics **9**+41 52 511 3200









